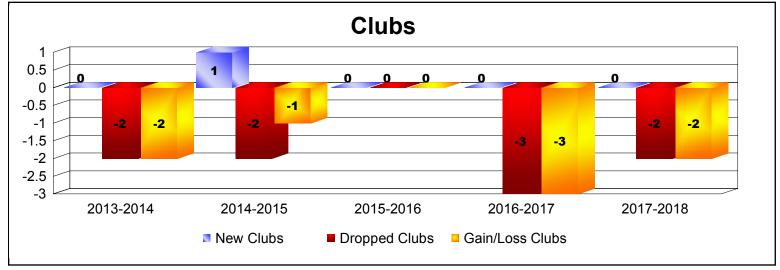
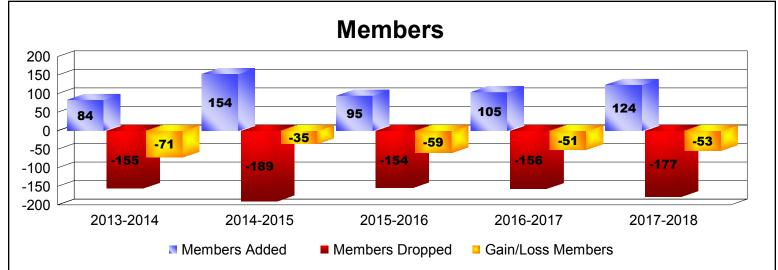
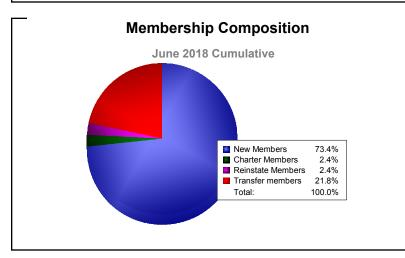
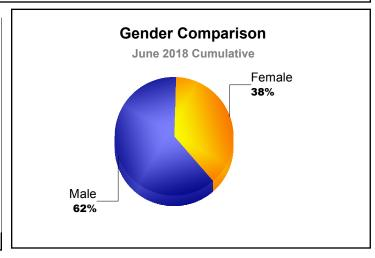
District 36 R As of June 2018 Cumulative

Year	New Clubs	Dropped Clubs	Gain/ Loss Clubs	New Members	Charter Members	Reinstate Members	Transfer Members	Total Member Added	Total Members Dropped	Gain/ Loss Members
2013-2014	0	-2	-2	71	0	3	10	84	-155	-71
2014-2015	1	-2	-1	112	21	15	6	154	-189	-35
2015-2016	0	0	0	84	3	3	5	95	-154	-59
2016-2017	0	-3	-3	89	2	6	8	105	-156	-51
2017-2018	0	-2	-2	91	3	3	27	124	-177	-53
Average	0	-2	-2	89	6	6	11	112	-166	-54









MBR0065 Page 1 of 1 8/27/2018 9:27:24AM